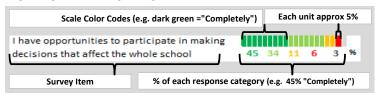
## **AVALON PARK**

# MY VOICE, MY SCHOOL Parent/Guardian Survey 2016 Report

### **HOW TO READ THIS REPORT**



#### **MEASURE SCORES**

### Scores are calculated by aggregating the response items in that measure, giving more weight to those reponse items that are harder to agree with.

• Because schools are compared to other schools in the district, performance may be labeled "weak" despite having a majority of positive responses to individual items.

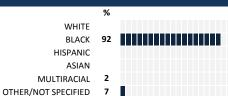


### **RESPONSE RATE**

### My School's Response Rate 35%

- Results not reported for schools with a response rate less than 30%.
- · Response rate estimated by dividing the school's April 2016 enrollment by total number of children parents report having at the school.

# **SURVEYED PARENT RACE**



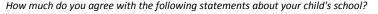
# SCHOOL RECOMMENDATION

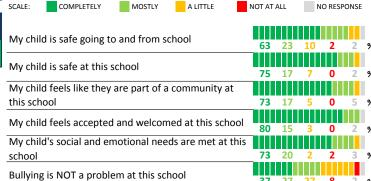
How likely are parents to recommend this school, on a scale of 1 to 10?

My School's Average Score

7.8

### **SCHOOL SAFETY**

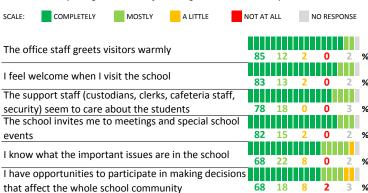




### SCHOOL COMMUNITY

My School's Score	90	VERY STRONG
-------------------	----	-------------

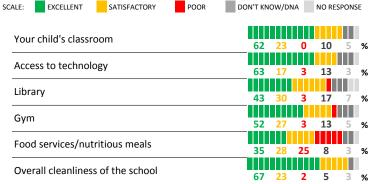
How much do you agree with the following statements about your child's school?



# **QUALITY OF FACILITIES**

My School's Score	63	STRONG
-------------------	----	--------

How would you rate the quality of the following facilities at your school?



# **PARENT-TEACHER PARTNERSHIP**

My School's Score	72	STRONG
-------------------	----	--------

iviy School's Score	/2		SIKON	G	
How much do you agree with the following statements about your child's					
teacher?					
SCALE: COMPLETELY MOSTLY A LITTLE	NOT AT	ALL	NO RES	PONSE	
The teacher(s) respects me					
	85	10	3 0	2 %	
The teacher(s) does his or her best to help my c	hild				
learn	85	10	3 0	2 %	
The teacher(s) always has my child's best intere	st in				
mind	83	13	2 0	2 %	
I am comfortable sharing my concerns with this					
teacher(s)	85	12	2 0	2 %	
My child can learn a lot from this teacher(s)					
	83	15	0 0	2 %	
My child will be more successful as an adult bec	ause				
of this teacher(s)	73	18	7 0	2 %	
The teacher(s) let me know what they are worki	ng				
on in class	73	13	8 0	5 %	
The teacher(s) contacts me personally to discuss	s my				
child (strengths, weaknesses)	70	10	<b>12 5</b>	3 %	
The teacher(s) provides suggestions for how to					

## **ADDITIONAL ITEMS**

	SCALE:	COMPLETELY	MOSTLY	A LITTLE	NOT AT ALL	NO RESPON	SE
,							
I'm happy with my child's summer learning							
opportunities.			55 27	<b>10 3</b> 5	%		
	I feel like grading practices in this school are fair						
I feel like grading practices in this school are fair		63 28	<b>3 2</b> 3	%			
	The children at this school respect the school staff						
The children at this school respect the school stail			<b>62 28</b>	<b>5 0</b> 5	%		
	School ID -	609786	Network	- Network 12			



support my child in school